
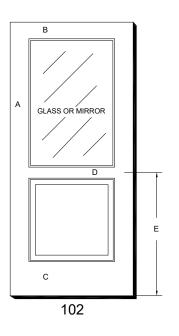
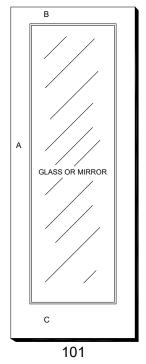
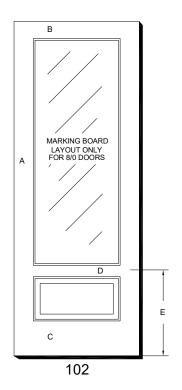


Millennium Door Specifications









STYLE	Α		В	С	D	Е
	2/0-2/8	3/0	ט			
1101M, 6101M, 7101M MIRROR	4-9/16"	5-1/2"	4-7/8"	10"	N/A	N/A
1101 GLASS	4-9/16"	5-1/2"	4-7/8"	10"	N/A	N/A
7101 GLASS	4-9/16"	5-3/8"	4-7/8"	10"	N/A	N/A
1102 GLASS	4-9/16"	5-1/2"	4-7/8"	10"	3-5/8"	36"
7102 GLASS	4-9/16"	5-3/8"	4-7/8"	10"	3-5/8'	36"
6101 MARKING BOARD - 6/8	4-9/16"	4-5/8"	4-7/8"	10-1/16"	N/A	N/A
7101 MARKING BOARD - 6/8	4-9/16"	5"	4-7/8"	10-7/8"	N/A	N/A
6101 MARKING BOARD - 7/0	4-9/16"	4-5/8"	4-7/8"	14-1/16"	N/A	N/A
7101 MARKING BOARD - 7/0	4-9/16"	5"	4-7/8"	14-7/8"	N/A	N/A
6102 MARKING BOARD - 8/0 *	4-9/16"	4-5/8"	4-7/8"	10"	3-1/4"	24-7/16"
7102 MARKING BOARD - 8/0 **	4-9/16"	5"	4-7/8"	10"	3-1/4"	25-1/4"

^{* 8/0} has bottom panel

mill spec. 3

** Ovation 8/0 has bottom panel, 7/8" raised panel, and round sticking standard Stiles and rails will vary slightly with optional stickings

A - Stile Width

D - Lock Rail

B - Top Rail

E - Lock rail / center line location (up from bottom)

C - Bottom Rail



